

02

03. SUSTAINABLE DEVELOPMENT AT NORILSK NICKEL GROUP HUMAN CAPITA

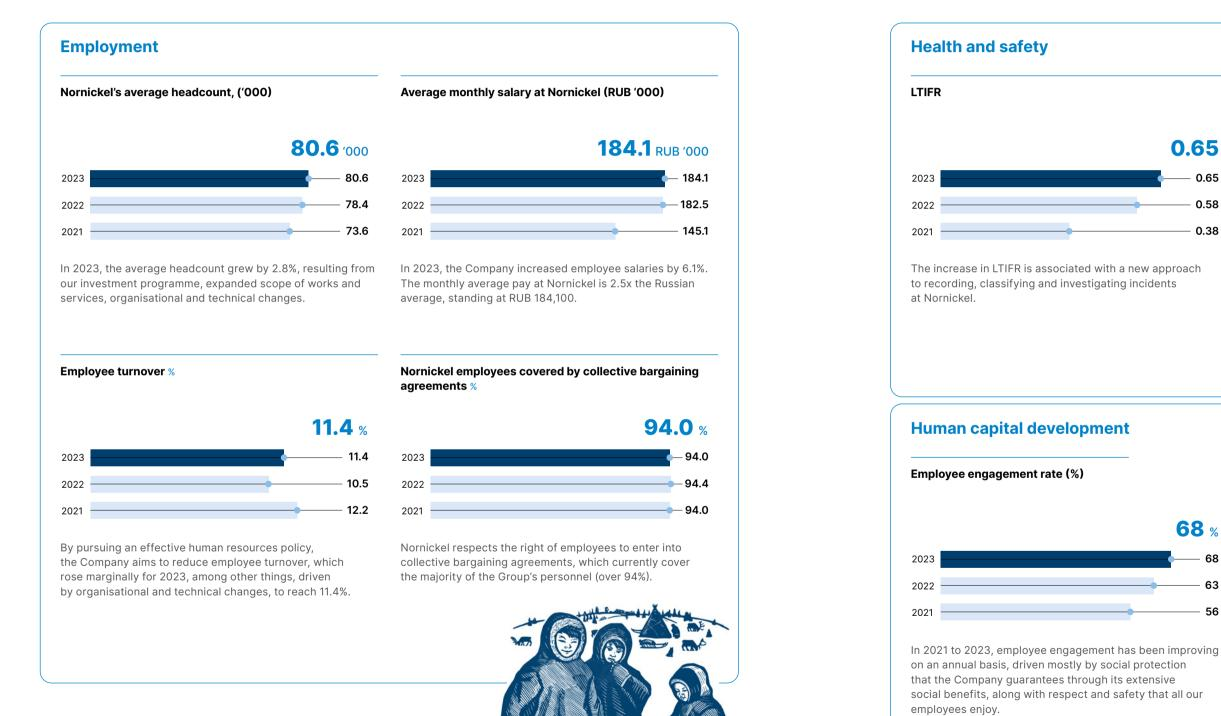
06

ENVIRONMENTAL

# **HIGHLIGHTS**<sup>1</sup>

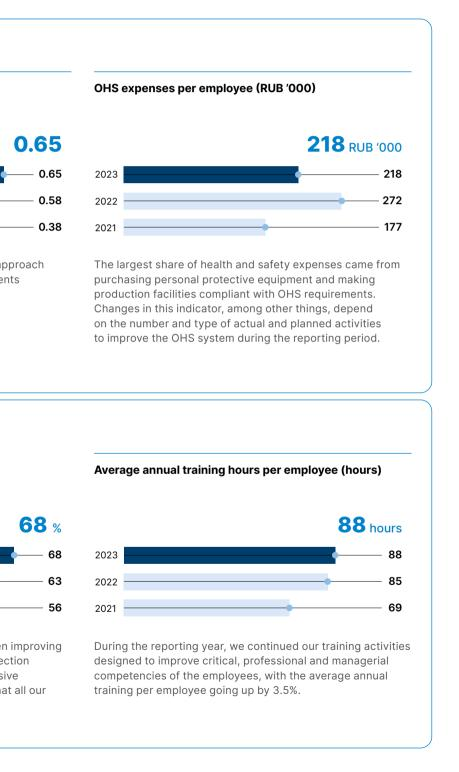
SUSTAINABILITY REPORT

## Labour practices



YACAAEEFEE

<sup>1</sup> All intensity metrics are per RUB mln of IFRS revenue.



	NORNICKEL
--	-----------

SUSTAINABILITY REPORT

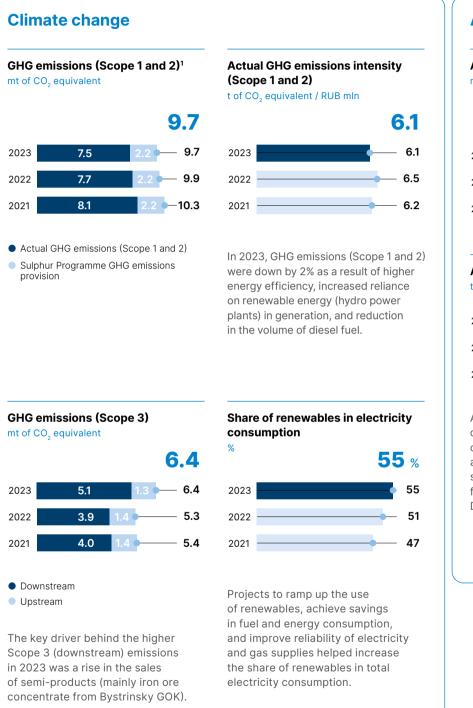
2023



03. SUSTAINABLE DEVELOPMENT AT NORILSK NICKEL GROUP HUMAN CAPITAL DEVELOPMENT

04.

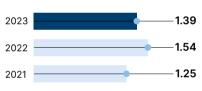
Environment



<sup>1</sup> Including a GHG emissions provision for the Sulphur Programme and GHG emissions generated from heat and electricity supply to the public.

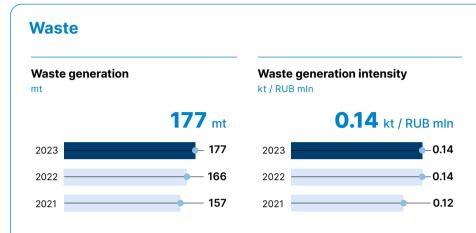


#### Air pollution intensity t / RUB mln



Air pollutant emissions were down by 6.1% vs 2022 as a result of the use of low-sulphur fuel at the Monchegorsk site and lower sulphur content in the concentrate fed to smelting facilities at Polar Division.

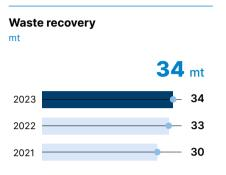




Waste generation in 2023 was up by 6.6% associated with the development of a new Mokulaevskoye limestone deposit.



Total water withdrawal declined by 10.8% y-o-y following the introduction of automated power consumption metering for commercial purposes, water conservation, and reduction in the withdrawal of water used for HPP equipment cooling.



In order to increase its waste recovery, Nornickel implements projects to process construction waste into certified crushed stone, sort waste in Monchegorsk, and transfer waste to third parties for recovery.

Share of water reused and recycled



The Company's key production assets have a closed waster circuit to make sure water withdrawal remains fairly low.

( L ] ) NORNICKEL
-------------------

2022

2021

for 2023.


SUSTAINABILITY REPORT

02 ABOUT NORILSK NICKEL GROUP SUSTAINABLE DEVELOPMEN AT NORILSK NICKEL GROUP

03 HUMAN CAPITA 04. 06 DEVELOPMENT OF LOCAL OCCUPATIONAL HEALTH AND SAFETY ENVIRONMENTA 07

#### **Development of regions and local communities**

2023



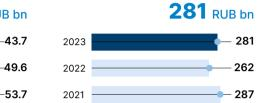
for 3.5% of the Group's revenue

Tax and non-tax payments to budgets of various levels, RUB bn

\_\_\_\_ 281

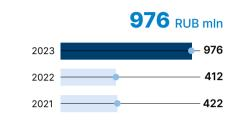
262

287



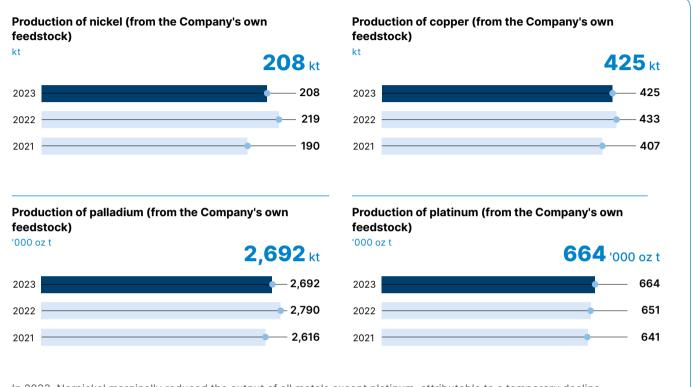
The changes in tax and non-tax Nornickel's expenditure on charity and payments in 2023 were associated social projects, social programmes and benefits for its employees accounted with the introduction of export customs duties, windfall tax payment, and higher insurance payments and personal income tax.

Support for indigenous Northern minorities, RUB mIn



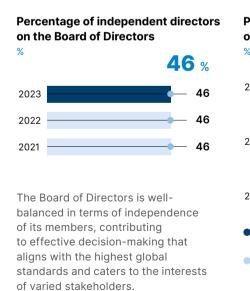
Nornickel continues to support indigenous peoples. In 2023, this expense item increased, as the Company constructed new facilities for them.

### **Operational performance**<sup>1</sup>

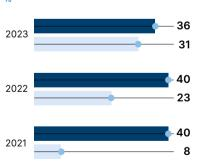


In 2023, Nornickel marginally reduced the output of all metals except platinum, attributable to a temporary decline in the extraction of rich cupriferous ore, associated with transition to new mining machinery.

#### **Corporate governance**



Percentage of women on the Board of Directors and Management Board



- Percentage of women on the Management Board, %
- Percentage of women on the Board of Directors, %



<sup>1</sup> Excluding contingent liabilities in relation to future social projects.